Influence of Super Absorbent Polymers (Saps) on Irrigation Interval and Growth of Black Pepper (Piper Nigrum L.) in Nursery Management

K.G.A.I. Rasanjali¹, C.S. De Silva^{2*} and K.D.N. Priyadarshani³

^{1,2}Department of Agricultural and Plantation Engineering, Faculty of Engineering Technology, The Open University of Sri Lanka, Nawala, Nugegoda, Sri Lanka

³Intercropping and Betel Research Station, Dampelessa, Narammala, Sri Lanka

Abstract

Drought stress is one of the most adverse limitations of local black pepper production in Dry and Intermediate zones of Sri Lanka. Application of Super Absorbent Polymers (SAPs) is hypothesized to result in the optimised use of water resources in these regions. A study was undertaken to examine the effect of different levels of irrigation intervals and different level of SAPs and then to find out the best treatment combination for growth of black pepper plants under nursery management. The experiment was conducted at Intercropping and Betel Research Station, Narammala. GK49 was the selected variety and Zeba (commercial name) was the selected SAP type. The experiment was carried out following a factorial layout based on Complete Random Design (CRD) with three replicates. The factors were three levels of irrigation intervals as 4, 8 and 10 days (T1 to T3) and four levels of SAPs as no Zeba, 1g, 1.5g and 2g of Zeba (L1 to L4). Plant growth parameters were measured at two weeks interval and all the parameters were analysed by anova using SAS software. Statistical analysis had shown that there were

Email: csdes@ou.ac.lk

⁽Received 14th February 2018; Revised 18th October 2018; Accepted 10th January 2019) © OUSL



This article is published under the Creative Commons Attribution-Share Alike 4.0 International License (CC-BY-SA). This license permits use, distribution and reproduction in any medium; provided it is licensed under the same terms BY SA and the original work is properly cited.

^{*}Corresponding should be addressed to **Prof. C. S. De Silva**, Department of Agricultural and Plantation Engineering, The Open University of Sri Lanka, Nawala, Sri Lanka.

https://orcid.org/0000-0003-3517-6914

significant effects (P<0.05) of main factors and their interactions on plant parameters. Plant parameters were decreased with decreased Zeba amount and increased irrigation interval. In this study 2g of Zeba with 4 and 8 days irrigation interval (L4T1, L4T2) and 1.5g of Zeba with 4 days of irrigation interval (L3T1) treatments were the better treatments. However, considering the cost effectiveness 2g of 8 days irrigation interval (L4T2) treatment is Zeba with best treatment increasing recommended as the for plant performances and decreasing water stress conditions to the plant. Therefore, the results of this study showed that SAPs can store and absorb a considerable amount of water and reduce unfavourable effects of water shortage on black pepper plants in nursery management.

Key words: Black Pepper, Irrigation interval, Plant parameters, Super Absorbent Polymers, Water stress.

Introduction

Background and justification

Black pepper (*Piper nigrum* L.) is a member of the Piperaceae family. Pepper is a perennial evergreen climbing vine, cultivated for its fruit, which is usually dried and used as a spice and seasoning. Black pepper is considered as the 'King of Spices' due to its high demand in the global context and also referred as 'Black gold' due to its higher prized trade. Black pepper is economically the most important and the most widely used spice crop of the world (Ravindran, 2000). Black pepper oil distilled from the fruits was used in perfumery. Export volume of Black pepper in Sri Lanka has increased from 7930 MT in 2014 to 16,656 MT in 2015 and export earnings have increased by 116% over previous years from Rs.Mn 9,029 to Rs.Mn, 19,543 in 2015 (DEA, 2015). India was the main buyer of pepper from Sri Lanka and purchases comprised of 54% of pepper export in 2015 (DEA, 2015). Black pepper is imported usually for value addition purposes when local raw materials is inadequate and the low import of pepper in 2015 indicate that the value-addition companies have largely used local black pepper for their industries (DEA, 2015).

In Sri Lanka, pepper is mostly grown in low and mid country wet and intermediate agro-climatic zones. Pepper is cultivated in an area of 31,997 ha (DEA, 2013). The spiciness of black pepper is due to the chemical piperine. Sri Lankan black pepper contains a higher amount of piperine which influences a premium price in international spice trade. High yielding ten local pepper selections have been identified by the Department of Export Agriculture of Sri Lanka, considering the characteristics such as high pungency, bold berries, continuous bearing habit, resistance to pest and diseases, etc. They are IW5, MB12, MW18, MW21, GK49, KW30, KW31, KW33, TG7 and DM7. In addition to local types, two high yielding cultivars namely, Panniyur -1 (PAN) from India and Kuching (KU) from Malaysia were introduced to Sri Lanka in the 1970s. Butawerala, Dingirala and Kohukumburerala are high yielding hybrids which were newly released in 2015 (DEA, 2011).

Today, environmental conditions are so unpredictable due to climate change impacts and global warming. Recent studies using general circulation models, predicted increased temperature by 2050 in all regions of Sri Lanka which would induce high soil moisture deficit (De Silva et al, 2007). According to the Second National Communication (2011), in Sri Lanka temperature is expected to rise from 1.1-2.4 °C by 2100, depending on the emission scenario. The trends for mean surface temperatures show a trend of 2.6 °C/100 years on average in annual average maximum temperature and 1.7 oC/100 years for annual average minimum temperature in Sri Lanka. Jiang and Huang (2001) reported that the increased frequency of temperature stress can disrupt the physiological processes of plants resulting in photosynthetic inhibition, lowered nitrogen anabolism and higher protein catabolism. Many researches stated that the temperature stress influenced on vegetative growth of crops and furthermore, Bita and Gerats (2013) reported that the vegetative plant parts show various morphological symptoms in response to heat stress. Water stress is also one of the major factors that influenced crop cultivations. Hatfield et al., (2015) reported that the growth and development of plants are affected by decrease in rain fall due to water stress. In the dry zone it is predicted by HadCM3 general circulation model that there would be a decrease in rainfall and an increase in soil moisture deficit, which would demand high irrigation water requirement (De Silva et al., 2007).

According to the historical precipitation records over the monsoon regions around the globe, Kitoh et al., (2013) reported of a decreasing trend in the global land monsoon precipitation over the last half of the 20th century. When there is inadequate irrigation water plants will undergo stress and the productivity will be reduced. Therefore, it is essential to identify adaptation measures to cope with the situation. A crop like pepper needs regular watering to produce a high-quality product. Drought stress limits the plant growth of black pepper and creates difficulties in the nursery management. Areas with prolonged drought may not be suitable for cultivation unless there are adequate facilities for irrigation. Prevalence of sufficient rainfall during the flowering season is essential to ensure maximum pollination. Current climatic changes are increasing the incidence and severity of droughts. De Zoysa et al., in 2014 reported that, in 2011 approximately 55% of the land area, mostly in the dry and intermediate zones, received less than 10% of the normal rainfall. Yazadani et al., (2007) reported that during severe droughts, when there was no water in the irrigation channels in the dry zone crops would fail. Panniyur has a good ability to tolerate drought conditions. But its quality is low and the incidence of diseases is high when compared with the local types (DEA 2011). Therefore, Sri Lanka pays much attention to promote local types. But the problem is its low drought tolerance ability. Dishani and De Silva (2016) reported that the farmers face problems regarding the availability of groundwater for agriculture when droughts are frequent. Therefore, effective and efficient water management is vital to overcome all these problems. Superabsorbent Polymers (SAPs) are more important in regions where water availability is insufficient (Maboko, 2006 and Monnig, 2005) and furthermore, Huttermann et al., (1999) reported that the SAPs prolonged water available for plant use when irrigation stopped. Yazdani et al., (2007) reported that using SAP in drought stress and water shortage conditions can improve the yield of soybean. Furthermore, Allahdadi (2002) reported that the SAPs compound help to increase the amount of available moisture and to reduce water stress of plants resulting in increased growth and plant performance.

Super Absorbent Polymers (SAPs)

Super Absorbent Polymers have been established as a soil conditioner to reduce soil water loss and to increase crop growth. They can absorb and retain 1000 times more water than their original size and weight (Sojka and Entry, 2000). In this study SAPs were used to conserve the soil moisture so that irrigation interval could be increased to better use the limited irrigation water.

SAPs have been established as soil conditioner and it is vital to reduce soil water loss and increase crop yield. They are hydrophilic in nature and can retain water to 1000 times of its weight. As an environmental protection material, it is totally non-toxic, harmless and non-polluting. SAPs are used in agriculture for soil water retention, seed coating, soil-less cultivation, artificial turf, etc. It is important for improving seed germination and giving plants an early, healthy start, saving irrigation water and increasing crop and fruit yield. When water comes into contact with one of these polymeric chains of SAPs, it is drawn into the molecule by osmosis. Water rapidly migrates into the interior of the Super Absorbent Polymer (SAPs) network where it is stored. As the soil dries out, the polymer then releases up to 95% of the absorbed water back into the soil. SAPs are produced from acrylic acid and a cross-linker by solution or suspension polymerization. The type and quantity of cross-linker control both the swelling capacity and gel modulus. SAP, absorbent polymers, absorbent gels, super soakers, gel crystals, are materials that swell in water to form a clear gel made up of separate, individual particles. The product can improve soil quality, preserve water and resist drought, producing a better environment for plants to grow and develop.

Therefore, a study was carried out to understand the influence of different weight of organic based Super Absorbent Polymer (Zeba) on irrigation intervals and to identify the best treatment combination of irrigation interval and weight of super absorbent polymer for growth of black pepper plants under nursery management.

Methodology

The study was carried out in a plant house at the Intercropping and Betel Research station, Department of Export Agriculture, Narammala, Dampelessa from January to December 2017. Local Black pepper type GK49 was selected for the experiment. Nursery media was prepared by using equal parts of top soil, sand, cow manure and coir dust. Ground runners were used to take cuttings. Amount of water that needs to fulfil the field capacity was measured by using volume basis method and pressure plate apparatus (Cresswell *et al.*, 2008). Two nodal cuttings were used as planting material.

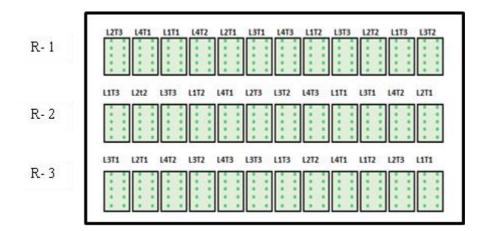
Preparation of black pepper cuttings

Ground runners of GK49 were used to take two node cuttings using a sharp knife. Leaves which were located below the 2nd node were removed and half of the leaf which was located at the first node was removed to reduce transpiration losses by plant. Cuttings were treated with а Captan fungicide (N-trichloromethylthio-4cyclohexene-1) solution. Lower node was buried in the pot and the plants were immediately watered. The pots were kept in a propagator to induce shoot and root growth. Propagator was prepared in the plant house and 40 -50 % sunlight and 85 -95 % relative humidity were maintained. Propagator was opened after four weeks and the weeds were removed and sufficient amounts of water were added to the plants followed by closing the propagator for two more weeks and thereafter the polythene cover of the propagator was removed and plants were acclimatized to the environment. The plant house roof was covered using transparent polythene to avoid rainwater falling onto the plants.

Experimental design

Treatments were arranged in a Completely Randomized Design (CRD) with three replicates as a pot experiment. Each replicate consisted of forty plants. There are two factors of irrigation interval (T) and four weights of Zeba (Organic based super absorbent polymer) (L). Three irrigation intervals were applied as 4 days, 8 days, and 10 days. Four weights of Zeba were applied as 1g per 1 kg of soil, 1.5 g per 1 kg of soil, 2 g per 1 kg of soil and for the control

without super absorbent polymers. There were twelve treatment combinations after combining three watering intervals and four weights of super absorbent polymers.





1. **L1T1** – No Zeba + 4 days of irrigation interval 2. L2T1 – 1g of Zeba per 1 kg of soil + 4 days of irrigation interval 3. **L3T1** – 1.5g of Zeba per 1 kg of soil + 4 days of irrigation interval L4T1 – 2g of Zeba per 1 kg of soil + 4 days of irrigation interval 4. L1T2 – No Zeba + 8 days of irrigation interval 5. 6. **L2T2** – 1g of Zeba per 1kg of soil + 8 days of irrigation interval 7. **L3T2** – 1.5g of Zeba per 1kg of soil + 8 days of irrigation interval 8. L4T2 – 2g of Zeba per 1kg of soil + 8 days of irrigation interval 9. **L1T3** – No Zeba + 10 days of irrigation interval 10. **L2T3** – 1g of Zeba per 1kg of soil + 10 days of irrigation interval 11. L3T3 – 1.5g of Zeba per 1kg of soil + 10 days of irrigation interval L4T3 – 2g of Zeba per 1kg of soil + 10 days of irrigation interval 12.

Parameters collected

Plant parameters, survival rate, height of the plat, number of leaves, number of roots, root length, shot fresh weight, shoot dry weight,

root fresh weight, root dry weight, root volume and leaf temperature were taken 1 $\frac{1}{2}$, 2, 2 $\frac{1}{2}$, 3, 3 $\frac{1}{2}$, months after planting.

Observation of Plant Parameters

All the following data (Table 01) were subjected to Analysis of Variance (ANOVA) using SAS software package. Mean separation was done by Least Significant Difference Test (LSDT) at 0.05 level of probability.

Parameters collected	Measurement techniques	Units
Survival rate	After opening the propagator, survival rate was calculated for each treatment	%
Height of	Height of the plant was taken from randomly	cm
the plant	selected two plants from each replicate by	
	using a tape. Height was measured from base to tip of the plant.	
Number of	Number of new leaves of the plant was	-
Leaves	counted by randomly selected two plants from each replicate.	
Number of	Number of roots of the plant was taken by	-
Roots	using randomly selected two plants from each	
	replicate and counted number of roots arisen	
	from cutting surface.	
Root length	Root length was measured using randomly selected two plants from each replicates. Root length was taken using grid method by using 1cm grid paper.	cm
	Root length(R) = Number of intercepts (N) X Length conversion factor	
	Length conversion factor for 1cm grid paper is taken as 0.7857	
Shoot fresh	Fresh weight of randomly selected two plants	g
weight	from each replicate was measured by using electronic balancer.	
Shoot dry	Shoots of plants were put in to the oven in	g

Table 1: Plant parameters and the methods of measurement

Influence of Super Absorbent Polymers (Saps) on Irrigation Interval and Growth of Black Pepper (Piper Nigrum L.) in Nursery Management

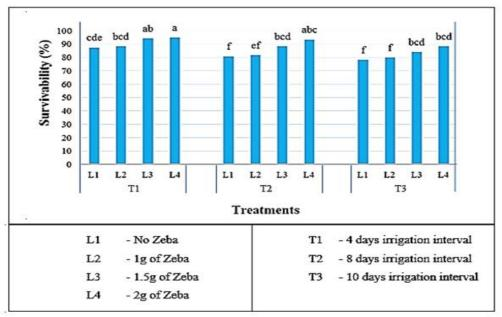
weight	70°C temperature until weights of the shoots	
	became constant.	
Root fresh	Root fresh weight of randomly selected two	g
weight	plants from each replicate was measured by	
	using electronic balancer.	
Root dry	Dry weight of roots was obtained by putting in	g
weight	to oven at 70 °C temperature until the weights	
	of roots became constant.	
Root	Root volume was measured using 100 ml	cm ³
volume	gravimetric bottle	
Leaf	Leaf temperature was measured of randomly	⁰ C
temperature	selected two plants from each replicate using	
	Infrared thermometer.	

Results and Discussion

1. Growth parameters

Plant survivability

According to the Figure 2, treatment 2g of Zeba with 4 days irrigation interval (L4T1) showed the highest percentage of survivability (95%). The second and third highest survivability were observed in 1.5g of Zeba with 4 days irrigation interval (L3T1) and 2g of Zeba with 8 days irrigation interval (L4T2) treatment respectively. The treatment that consisted of no Zeba with a 10-day irrigation interval (L1T3) showed the lowest percentage of survivability (78.33%). High weight of Zeba (2g, 1.5g) with 4 days of irrigation interval and 8 days of irrigation interval were very effective. Survivability of all the treatments without Zeba showed lower survivability percentage with all irrigation intervals.





(Treatments are significantly different if they do not share a letter (s) in common adjusted P value < 0.05)

Plant height

Plant height showed an increasing trend from 2^{nd} month to $3\frac{1}{2}$ month after planting. The treatment consisted of 2g of Zeba with 4 days irrigation interval (L4T1) and showed the highest plat height but it was not significantly different from 1.5g of Zeba with 4 days irrigation interval (L3T1) and 2g of Zeba with 8 days irrigation interval (L4T2) treatments. The treatment that consisted of no Zeba with 10-day irrigation interval (L1T3) showed the significantly (<0.05) lowest plant height (Table 2). All the treatments with Zeba showed better performances than the treatments without Zeba. Atiyea et al., (2013) reported that application of super absorbent polymers increases plant height and agreeed with the results of this research. Therefore, high weights of Zeba positively influence the plant height. All the treatments with longer irrigation interval resulted in lower height of the plants. Yang et al (2006) reported that reduction in water supply caused decrease in cell elongation. Furthermore Yang et al., (2006) and Haji Hassani et al., (2011) reported that drought

stress via reduction in cell turgidity, cell growth, cell volume and number of stem cells reduced plant height.

Plant height was a dependable variable and according to the interaction analysis plant height varied with both factors, irrigation interval and Zeba weight. Therefore, there was a significant interaction effect (P<0.05) in treatment combination (Zeba*Irrigation interval). Keshavars *et al.*, (2012) also reported that various irrigation interval and super absorbent levels had significant effects on plant height.

Width of the leaf

Width of the leaf showed an increasing trend from 2^{nd} month to $3\frac{1}{2}$ month after planting. The treatment consisted 2g of Zeba with 4 days irrigation interval (L4T1) and showed the highest leaf width (Table 2). However, it was not significantly different from 2g of Zeba with 8 days irrigation interval (L4T2) treatment and 1.5 g of Zeba with 4 days irrigation interval (L3T1) treatment. The treatment that consisted of no Zeba with 10-day irrigation interval (L1T3) showed the lowest leaf width. It could be due to the influence of soil moisture deficit. This result agrees with Keshavars et al., (2012) reporting that drought stress reduced the individual leaf size. Therefore, when irrigation interval was extended it resulted in leaves with low width and also all the treatments without Zeba resulted in lower width of leaf due to moisture stress to the plant. Therefore, the width of leaf was decreased in treatments in the following order; L4T1 \geq L4T2 \geq L3T1. According to the interaction analysis, width of the plant leaf varied according to both factors; irrigation interval and Zeba weight. Therefore, there was a significant interaction effect (P<0.05) in Zeba* Irrigation interval (treatment combination).

Number of leaves

The number of leaves showed an increasing trend from 2^{nd} month to 3 $\frac{1}{2}$ month after planting. The treatment consisted of 2g of Zeba with 4 days irrigation interval (L4T1) and showed the highest number of leaves (Table 2). However, it was not significantly different from the treatments of 2g of Zeba with 8 days irrigation interval (L4T2) and 1.5g of Zeba with 4 days irrigation interval (L3T1). The treatment that consisted of no Zeba with 10-day irrigation interval (L1T3)

showed the lowest number of leaves. The number of leaves became low when irrigation interval was extended. This result agrees with Keshavars *et al.*, (2012) finding as the number of leaves diminished with increase of the water deficit. Treatments of L4T1, L4T2 and L3T1 treatments were observed to be better treatments due to the high content of SAPs and suitable irrigation interval which provided enough moisture for plant growth and increased leaf number. The interaction effect of Zeba and irrigation interval significantly affected the dependable variable (P<0.05).

Shoot fresh weight

Shoot fresh weight showed an increasing trend from 2^{nd} month to 3 $\frac{1}{2}$ month after planting. The treatment of 2g of Zeba with 4 days irrigation interval (L4T1) showed the highest shoot fresh weight and it was not significantly different from 1.5g of Zeba with 4 days irrigation interval (L3T1), and 2g of Zeba with 8 days irrigation interval (L4T2) treatments (Table 2). The treatment that consisted of with 10-day irrigation interval (L1T3) showed the significantly (P<0.05) lowest shoot fresh weight. Doraji *et al.*, (2005) and Abayomi *et al.*, (2002) reported that crop growth rate decreased with the increase of water stress as well as crop growth rate increased with increasing amount of SAPs in soil. The shoot fresh weight varied according to both factors and interaction effect of Zeba and the irrigation interval was significant (P<0.05).

Shoot dry weight

Shoot dry weight showed an increasing trend from 2^{nd} month to 3 $\frac{1}{2}$ months after planting. The treatment L4T1 (2g of Zeba with 4 days irrigation interval) showed the highest shoot dry weight. However, it was not significantly different from 1.5g of Zeba with 4 days irrigation interval (L3T1) and 2g of Zeba with 8 days irrigation interval (L4T2) treatments. The treatment that consisted of no Zeba with 10-day irrigation interval (L1T3) showed the significantly (P<0.05) lowest shot dry weight (Table 2). Treatments with 2g and 1.5g of Zeba showed higher shoot dry weights than other treatments. These research findings can be justified with the Earl and Davis (2003) findings. They reported that active O₂ causes damages to the cellular membranes under water stress conditions because of lipids peroxidization. Therefore, it finally leads to decrease of the plant

chlorophyll content and results in reduced dry matter content of plant. According to the interaction analysis, dry weight of shoots varied according to both factors and interaction effect of Zeba and the irrigation interval was significant (P<0.05).

Treatments	Plant	Leaf	Number	Shoot	Shoot
	height	width	of	fresh	dry
	(cm)	(cm)	Leaves	weight	weight
				(g)	(g)
L1T1	9.167 ^d	4.533 ^e	2.166 ^d	3.157 ^e	0.376 ^e
L1T2	5.467 ^g	3.967^{f}	2.333 ^{cd}	2.181 ^g	0.083 ^g
L1T3	2.833 ^h	2.417 ^h	1.333 ^e	1.711 ^h	0.032 ^h
L2T1	10.233 ^c	5.183 ^d	3.166 ^b	4.286 ^c	0.427 ^d
L2T2	7.083 ^e	4.533 ^e	2.166 ^d	3.713 ^d	0.278 ^f
L2T3	5.983 ^f	3.083g	1.333 ^e	2.763 ^f	0.093 ^g
L3T1	13.016 ^a	7.517ª	4.666ª	5.300ª	0.688 ^{ab}
L3T2	8.983 ^d	6.567 ^b	3.000 ^{bc}	3.808 ^d	0.509 ^c
L3T3	7.083 ^e	5.733c	2.000 ^{de}	2.142g	0.273 ^f
L4T1	13.066ª	7.767ª	4.666ª	5.327ª	0.698ª
L4T2	12.900 ^a	7.550ª	4.000ª	5.232ª	0.693ª
L4T3	12.300 ^b	6.217 ^b	3.000 ^{bc}	4.840 ^b	0.658 ^b
Irrigation interval	P<0.05	P<0.05	P<0.05	P<0.05	P<0.05
Zeba rate	P<0.05	P<0.05	P<0.05	P<0.05	P<0.05
Irrigation	P<0.05	P<0.05	P<0.05	P<0.05	P<0.05
interval*Zeba					
rate					
CV%	2.167	3.414	13.863	3.579	3.957

Table 2: Combined effect of irrigation interval and Zeba rate on the growth parameters of Black pepper

L1: 0 g of Zeba, L2: 1 g of Zeba, L3: 1.5 g of Zeba, L4: 2g of Zeba, T1: 4 day, T2: 8 day, T3: 10 day

Root length

The root length showed an increasing trend from 2^{nd} month to 3 $\frac{1}{2}$ month after planting. The treatment of 2g of zeba with 4 days irrigation interval (L4T1) showed the longest root length (Table 3). However, it was not significantly different from 1.5g of Zeba with 4 days irrigation interval (L3T1) and 2g of Zeba with 8 days irrigation interval (L4T2) treatments. The treatment that consisted of no Zeba with 10-day irrigation interval (L1T3) showed the lowest root length

(Table 3). Root length varied according to both factors and interaction effect of Zeba and irrigation interval (Zeba*Irrigation interval) was significant (P<0.05).

Root volume

The root volume showed an increasing trend from 2nd month to 3 ¹/₂ month after planting. The treatment of 2g of Zeba with 4 days irrigation interval (L4T1) showed the highest root volume. However, it was not significantly different from 1.5g of Zeba with 4 days irrigation interval (L3T1) treatment, 2g of Zeba with 8 days irrigation interval (L4T2) treatment and 2g of Zeba with 10 days irrigation interval (L4T3) treatment. The treatment that consisted of no Zeba with 10-day irrigation interval (L1T3) showed the lowest root volume (Table 3). The treatments which consisted of 1.5g and 2g of Zeba levels showed higher root volume in all irrigation intervals when compared with other treatments. Extending irrigation interval resulted in lower root volume.

Treatments	Root length	Root volume
	(cm)	(cm ³)
L1T1	30.433 ^e	0.578 ^d
L1T2	15.500g	0.407 ^{de}
L1T3	10.306 ^h	0.284 ^e
L2T1	35.033 ^d	0.864 ^c
L2T2	30.163 ^e	0.536 ^d
L2T3	18.595 ^f	0.3715 ^{de}
L3T1	41.118ª	1.206ª
L3T2	39.146 ^b	0.963 ^{bc}
L3T3	29.152 ^e	0.586 ^d
L4T1	41.093ª	1.221ª
L4T2	40.856ª	1.208ª
L4T3	37.066°	1.190 ^{ab}
Irrigation interval	P<0.05	P<0.05
Zeba rate	P<0.05	P<0.05
Irrigation interval*Zeba rate	P<0.05	P<0.05
CV%	2.473	15.25

Table 3: Combined effect of irrigation interval and Zeba rate on rootlength and root volume of black pepper plant

Influence of Super Absorbent Polymers (Saps) on Irrigation Interval and Growth of Black Pepper (Piper Nigrum L.) in Nursery Management

L1: 0 g of Zeba, L2: 1 g of Zeba, L3: 1.5 g of Zeba, L4: 2g of Zeba, T1: 4 day, T2: 8 day, T3: 10 day

Root volume varied according to both factors and interaction effect of Zeba and irrigation interval (Zeba*Irrigation interval) was significant (P<0.05).

Leaf temperature

The Treatment that consisted of no Zeba with 10-day irrigation interval (L1T3) showed the highest leaf temperature (Figure 3) and it could be due to high moisture stress to the plant. The treatment of 2g of Zeba with 4 days irrigation interval (L4T1) showed the lowest leaf temperature. However, it was not significantly different from 2g of Zeba and 8 days irrigation interval (L4T2) and 2g Zeba and 10 days irrigation interval (L4T3). Therefore, treatments without Zeba and longer irrigation interval resulted in the increase of leaf temperature. When Zeba was present, moisture stress was relatively low.

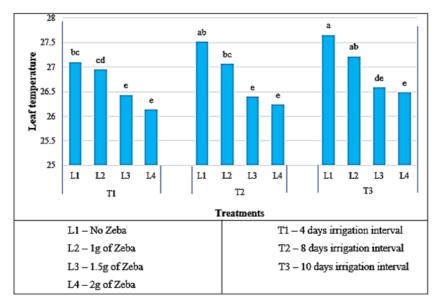


Figure 3: Leaf temperature 3 ¹/₂ months after planting

Treatments are significantly different if they do not share a letter (s) in common adjusted P value < 0.05

Cost Benefit analysis

According to Table 4, Zeba cost increased with the weight of the Zeba used. Similarly, irrigation cost decreased with increase in irrigation interval. When the price of the pepper plant was 30 rupees (current price in Kurunegala (2017)), the highest income was obtained in treatment of 2g of Zeba and 4 days irrigation interval (L4T1). But when the profit was considered the best treatment was 2g of Zeba and 8 days irrigation interval (L4T2). Therefore, the use of Zeba helps to increase the irrigation interval from alternative days to 8-day irrigation interval which would be helpful in a drought situation.

Treatments	Cost for Zeba/1000 plants	Cost for irrigation/1000 plants	Gross income per 1000 plants	Profit (Gross income– cost for Zeba and irrigation)
L1T1		9000	26250	17250
L1T2		4500	24099	19599
L1T3		3600	23499	19899
L2T1	1500	9000	26490	15990
L2T2	1500	4500	24500	18500
L2T3	1500	3600	24000	18900
L3T1	2250	9000	28230	16980
L3T2	2250	4500	26490	19740
L3T3	2250	3600	25250	19400
L4T1	3000	9000	28500	16500
L4T2	3000	4500	27990	20490
L4T3	3000	3600	26490	19890

Table 4. Cost benefit analysis of the treatments

Conclusions and Recommendations

Treatment with 2g of SAP with 4 days irrigation interval (L4T1) resulted in better plant performances than the other treatments. However, 2g of SAP with 8 days irrigation interval (L4T2) treatment and 1.5g of SAP with 4 days irrigation interval (L3T1) treatment were not significantly different from L4T1 treatment. Therefore, considering cost effectiveness, 2g of Zeba with 8-day irrigation interval (L4T2) is considered the best treatment to obtain promising results. All the treatments without Zeba showed poor plant

performances. It could be due to the lack of soil moisture to the plant. Therefore, super absorbent polymers could be used successfully to overcome the water deficit when irrigation water is limited for Black pepper in nursery management.

Reference

- Abayomi, Y. A., Aduloju, M. O., Egbewunmi, M. A., & Suleiman, B. O. (2002). Effect of soil moisture contents and rates of NPK fertilizer application on growth and fruit yields of pepper (*Capsicum spp.*) genotypes, *International Journal of Agi. Science*, Vol 2. No.7 pp.651-663.
- Allahdadi, I. (2002). Investigation the effect of superabsorbent hydrogels on reducing plant dry stress, 2nd Specialized Training Course and Seminar on the Application of Superabsorbent Hydrogels in Agriculture, Iran Polymer and Petrochemical Institute, Tehran, Iran.
- Atiyeh, O., & Ebrahim, G. M. (2013). The effect of different levels of irrigation with superabsorbent (SAP) treatment on growth and development of Myrobalan (*Prunus cerasifera*) seedlings, *African Journal of Agricultural Research*, vol. 8 (17), 1813-1816. https://doi.org/10.5897/AJAR12.1649
- Bita, C. E., & Gerats, T. (2013). Plant tolerance to high temperature in a changing environment: scientific fundamentals and production of heat tolerance crops. *Front. Plant Sci.* 4, 273. doi: 10.3389/fpls.2013.00273. https://doi.org/10.3389/fpls.2013.00273
- Climate change secretariat. (2010) strengthening capacity for climate change adaptation, ADB TA 7326 (SRI) Climate change secretariat ministry of Environment Colombo Sri Lanka.
- Cresswell, H. P., Green, T. W., MsKenzie, N. J. (2008). The adequacy of pressure plate apparatus for determining soil water retention, *Soil science society of America Journal*, Vol. 72 (issue 1), 41, https://doi.org/10.2136/sssaj2006.0182
- De Silva, C. S., Weatherhead, E. K., Knox, J. W. Rodrihuez-Diaz, & J. A. (2007). Predicting the impacts of climate change-A case study of paddy irrigation water requirements in Sri Lanka. *Journal of Agricultural Water Management* 93(2007)19-29. Elsevier Publishers, Amsterdam, Netherlands. https://doi.org/10.1016/j.agwat.2007.06.0003

- De Zoysa, M. & Inoue. M. (2014). Climate change impacts, agroforestry adaptation and policy environment in Sri Lanka. *Open Journal of Forestry*, Vol.04 No (05), Article ID: 50596, 17. https://doi.org/10.4236/ojf.2014.45049
- Department of Export Agriculture (2011) Black peer cultivation-Annual Report.
- Department of Export Agriculture. (2013). Black pepper cultivation-Annual Report.
- Department of Export Agriculture. (2015). Black Pepper Cultivation-Annual Report.
- Dishani, P. T. N. & De Silva, C. S. (2016). Present status of water availability for agricultural production in the dry zone of Sri Lanka and the possible adaptation measures- A case study in Rajangana-Anuradhapura. *Open University Research Sessions* 2016, 168-171.
- Dorji, K., Behboundian, M. H., Zegbe-Dominguez, J. A. (2005). Water relations, growth, yield and fruit quality of hot pepper under deficit irrigation and partial root zone drying. *Scientia Horticultural*, vol. 104, 137-149. https://doi.org/10.1016/j.scienta.2004.08.015
- Earl, H. J., & Davis, R. F. (2003). Effect of drought stress on leaf and whole canopy radiation use efficiency and yield of maize. *Agron.* J. 95: 688-696. https://doi.org/10.2134/agronj2003.0688
- Haji Hassani, N., Moradi Aghdam, A., Aliabadi Farahani, H., Hosseini, N., & Rassaei Far, M. (2011). Three forage yields and its components under water deficit condition on delay cropping in Khoy zone (Iran). Advance in Environmental Biology, 5 (5): 847-852.
- Hatfield, J. L., & Prueger, J. H. (2015). Temperature extremes: effect on plant growth and development. Weather and Climate Extremes, 10, 4-10. https://doi.org/10.1016/j.wace.2015.08.001
- Hutterman, A, Zommorodi, M., & Reise, K. (1999). Addition of hydrogels to soil for prolonging the survival of *Pinushalepensis* seedlings subjected to drought. Soil and Tillage Res. 50, 295-304. https://doi.org/10.1016/jwace.2015.08.001
- Jiang, Y., & Huang, B. (2001). Effects of calcium on antioxidant activities and water relations associated with heat tolerance in two cool-season grasses. J. Exp. Bot. 52, 341–349. https://doi.org/10.1093/jexbot/52.355.341

Influence of Super Absorbent Polymers (Saps) on Irrigation Interval and Growth of Black Pepper (Piper Nigrum L.) in Nursery Management

- Keshavars, L., Farahbakhsh, H., & Golkar, P. (2012). The effect of drought stress and super absorbent polymer on morphphysiological traits of pear millet (*Pennisetum glaucum*), *International research journal of Applied and basic science*, vol., 3 (1), 148-154.
- Kitoh, A., Endo, H., Kumar, K., Cavalcanti, I. F. A., Goswami, P., & Zhou, T. 2013. Monsoons in a changing world: A regional perspective in a global context, *Journal of geophysical research:* atmospheres, vol. 118, 3053–3065. https://doi.org/10.1002/jgrd.50258
- Maboko, M. M. (2006). Growth, yield and quality tomatoes (*Lycopersicumesculentum mill*) and lettuce (*Lactucasativa* L.) as affected by gelpolymer soil amendment and irrigation management. Master's Dissertation. *Natural Agric. Sci. Uni Pretoria.* P. 105.
- Ministry of Environment. Second National Communication on Climate Change under the United Nations Framework Convention on Climate Change (UNFCCC). Democratic Socialist Republic of Sri Lanka, (2011).
- Monnig, S. (2005). Water saturated superabsorbent polymers used in high strength concrete. *Otto Graf J.* 16:193-202.
- Ravindran, P. N. (2000). Black pepper cultivation and its economics. Indian Journal of Areca nut spices and medicinal plants, 2, 71-78.
- Sojka, R. E., & Entry, J. A. (2000). Influence of polyacrylamide application to soil on movement of microorganisms in runoff water. *Environment pollution*, 108(3), 405-412. https://doi.org/10.1016/S0269-7491(99)00194-3
- Yang, X., Chen, X., Ge, Q., Li, B., Tong Y., Zhang, A., Liu, Z., Kuang, T., & Lu, C. (2006). Tolerance of photosynthesis to photo inhibition, high temperature and drought stress in flag leaves of wheat: a comparison between a hybridization line and its parents grown under field conditions. *Plant Science*, 171, 389-397. https://doi.org/10.1016/j.plantsci.2006.04.010
- Yazdani, F., Allahdadi, I., & Akbari, G. A. (2007). Impact of superabsorbent polymer on yield and growth analysis of soybean (*Glysin max* L.) under drought stress condition. *Pak. J. Biol. Sci.* 10, 4190-4196. https://doi.org/10.3923/pjbs.2007.4 190.4196.